

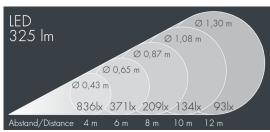


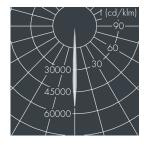


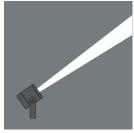
Superlight Nano 2

8 8 1 8 0 6 5 1 1 9

 4×1 W, 321 lm, 4000 K neutral white, DALI, narrow beam 6°







Customized solutions and modifications are possible: Special RAL, DB or NCS colours as polyester powder coat, luminaires in 2700 K and other colour temperatures and versions for high ambient temperature.

Specification text

housing made of die-cast aluminum AlSi12, polyester powder coated by high-quality and UV-stabilized coating process, Colour: white RAL 9002, all exterior parts are stainless steel, tempered safety glass, anti-reflective coating from 1 side, dark screenprint, silicon gasket, powder coated die cast zinc mounting bracket with tilt scale: 2 drilled holes \emptyset 7 mm, spacing 50 mm, 1 centre hole \emptyset 11 mm, tilt range: 120°, cable gland: M20, connecting terminal: 5 pole, highly efficient optics made of transparent thermoplastic for precise lighting tasks , integral driver (DALI), CRI > 80, max 2 SDCM, service life L90/B10 > 50.000 h, Beam angle (FWHM): 6°, luminous flux: 321 lm, wattage: 4 W, delivered lumens 80 lm/W, protection type IP67, protection class I, impact resistance IK08, windage area 0,008 m²,

The modular luminaire design makes the replacement of components possible. The product meets the demands of the applicable EU guidelines and product safety regulations and bears the CE mark.

dimensions (L×H×W): $76 \times 85 \times 76$ mm, weight 0.9 kg



IP67 IK08

Beam angle (FWHM)

Specification

4W Wattage $80 \, lm/W$ Delivered lumens Light source LED 4000 K Color Rendering Index CRI > 80 Colour tolerance max 2 SDCM Lifetime ta 25° C L90/B10 > 50.000 h DALI Control gear Input voltage AC 100 – 240 V 1 kV L/N | 1 kV L/PE Voltage protection Luminaires per B16A / C16A 20/34

Housing colour

Power supply cable

Protection type

Protection class

Impact resistance

Windage area

Dimensions

Weight

White RAL 9002

All 9002

##

Weight 0,90 k

Max. ambient temperature ta 35°