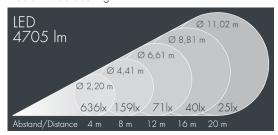
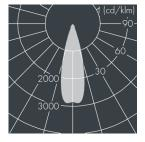





## **Nightspot B**

 $8\,986\,065\,049$   $54\,W$ ,  $4705\,lm$ ,  $4000\,K$  neutral white, medium wide beam  $3\,1\,^\circ$ 







Customized solutions and modifications are possible: Special RAL, DB or NCS colours as polyester powder coat, luminaires in 2700 K and other colour temperatures and versions for high ambient temperature.

## **Specification text**

housing made of corrosion-resistant die-cast aluminum AlSi12, polyester powder coated by high-quality and UV-stabilized coating process, Colour: white RAL 9002, all exterior parts are stainless steel, tempered safety glass, anti-reflective coating from 1 side, silicon gasket, closure with 4 stainless steel screws, powder coated aluminum mounting bracket with tilt scale: 2 drilled holes  $\varnothing$  9 mm, spacing 70 mm, 1 centre hole  $\varnothing$  22 mm, tilt range:  $135^{\circ}$ , cable gland: M20, connecting terminal: 3 pole, highly efficient anodized aluminum reflector, with built-in secondary reflector (narrow beam/medium wide beam) for optimal visual comfort and high efficiency, for glare control and reduction of spill light, integral driver (AC/DC), CRI > 80, max 2 SDCM, service life Lgo/B10 > 50.000 h, Beam angle (FWHM): 31°, luminous flux: 4705 lm, wattage: 54 W, delivered lumens 87 lm/W, protection type IP67, protection class I, impact resistance IKo8, windage area 0,05  $\mathrm{m}^2$ , dimensions: Ø 240 mm, width 260 mm, weight 5 kg

The modular luminaire design makes the replacement of components possible. The product meets the demands of the applicable EU guidelines and product safety regulations and bears the CE and ENEC marks.





IP67 IK08

## Specification

31° Wattage 54 W Beam angle (FWHM) Delivered lumens  $87 \, lm/W$ Housing colour white RAL 9002 Light source LED 4000 K Power supply cable  $\emptyset$  8 - 15 mm Color Rendering Index CRI > 80 Protection type IP67 Protection class max 2 SDCM Colour tolerance Lifetime ta 25° C Impact resistance **IK08** L90/B10 > 50.000 h on / off Windage area  $0.05m^{2}$ Control gear Dimensions Ø 240 mm, width 260 mm Input voltage AC 220 - 240 V Weight Input voltage DC 5,00 kg 195 - 255 V Voltage protection 4 kV L/N | 2 kV L/PE Max. ambient temperature ta 35° Luminaires per B16A / C16A 24/32