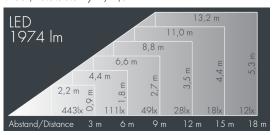
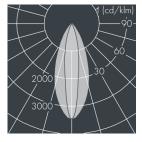


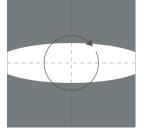


Nightspot A2

8 983 156 079 28 W, 1974 lm, 3000 K warm white, linear, rotatable 17° / 40°







Customized solutions and modifications are possible: Special RAL, DB or NCS colours as polyester powder coat, luminaires in 2700 K and other colour temperatures and versions for high ambient temperature.

Specification text

housing made of corrosion-resistant die-cast aluminum AlSi12, polyester powder coated by high-quality and UV-stabilized coating process, Colour: silver grey, all exterior parts are stainless steel, tempered safety glass, anti-reflective coating from 1 side, luminaire with ribbed glass spreader lense (internally fitted for linear beam distribution, continuously adjustable through 360°), silicon gasket, closure with 4 stainless steel screws, powder coated aluminum mounting base adjustable: 2 drilled holes \varnothing 9 mm, spacing 105 mm, 1 centre hole \varnothing 22 mm, tilt range: 125° , cable gland: M20, connecting terminal: 3 pole, highly efficient anodized aluminum reflector, with built-in secondary reflector (narrow beam/medium wide beam) for optimal visual comfort and high efficiency, for glare control and reduction of spill light, integral driver (AC/DC), CRI > 80, max 2 SDCM, service life L90/B10 > 50.000 h, Beam angle (FWHM): 17° / 40° , luminous flux: 1974 lm, wattage: 28 W, delivered lumens 70 lm/W, protection type IP67, protection class I, impact resistance IK08, windage area 0,035 m², dimensions: Ø 180 mm, width 200 mm, weight 2.5 kg

The modular luminaire design makes the replacement of components possible. The product meets the demands of the applicable EU guidelines and product safety regulations and bears the CE mark.



IP67 IK08

Specification

Wattage 28 W Beam angle (FWHM) 17° / 40° Delivered lumens 70 lm/W Housing colour silver grey Ø 8 – 11 mm Light source LED 3000 K Power supply cable Color Rendering Index CRI > 80 Protection type IP67 Colour tolerance max 2 SDCM Protection class Impact resistance **IK08** Lifetime ta 25° C L90/B10 > 50.000 h Windage area 0,035m² Control gear on / off Dimensions Ø 180 mm, width 200 mm Input voltage AC 220 - 240 V Weight Input voltage DC 190 - 245 V 2,50 kg 35° 2 kV L/N | 4 kV L/PE Max. ambient temperature ta Voltage protection