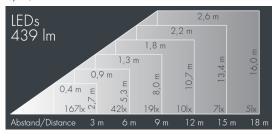
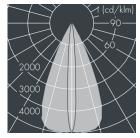


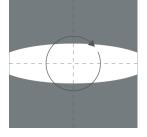
Nightfocus

8 395 046 029

 5×1 W, 439 lm, 3000 K warm white, linear beam spread, vertical, gimbal mounted, adjustable 47° / 8°







Customized solutions and modifications are possible: Special RAL, DB or NCS colours as polyester powder coat, luminaires in 2700 K and other colour temperatures and versions for high ambient temperature.

Specification text

housing made of corrosion-resistant die-cast aluminum AlSi12, polyester powder coated by high-quality and UV-stabilized coating process, Colour: black RAL 7021, all exterior parts are stainless steel, tempered safety glass, anti-reflective coating from 1 side, silicon gasket, closure with 4 stainless steel screws, wall mounting: 2 drilled holes \varnothing 7 mm, spacing 60 mm, cable gland: up to \varnothing 13 mm, recessed or surface mounted cable, connecting terminal: 3 pole, gimbal mounted, tilt range: 0-15, integral control gear, CRI > 80, max 2 SDCM, service life L90/B10 > 50.000 h,

Beam angle (FWHM): 47° / 8° , luminous flux: 439 lm, wattage: 7 W, delivered lumens 63 lm/W, protection type IP65, protection class I, impact resistance IKo8, windage area 0,025 m², dimensions (L×H×W): $191 \times 110 \times 130$ mm, weight 3.657 kg

The modular luminaire design makes the replacement of components possible. The product meets the demands of the applicable EU guidelines and product safety regulations and bears the CE mark.



IP65 IK08

Specification

Wattage 7 W Beam angle (FWHM) 47°/8° Delivered lumens black RAL 7021 63 lm/W Housing colour Light source LED 3000 K Protection type IP65 Color Rendering Index CRI > 80 Protection class Colour tolerance max 2 SDCM Impact resistance **IK08** Windage area Lifetime ta 25° C L90/B10 > 50.000 h 0,025m² Control gear on / off Dimensions 191 × 110 × 130 mm Input voltage AC 220 – 240 V Weight 3,66 kg 1 kV L/N | 0 kV L/PE Voltage protection