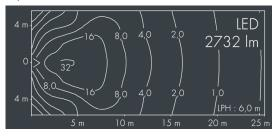
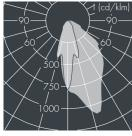
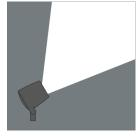


Monospot 3

8 903 267 099 36 W, 2732 lm, 2700 K warm white, asymmetrical 18°







Customized solutions and modifications are possible: Special RAL, DB or NCS colours as polyester powder coat, luminaires in 2700 K and other colour temperatures and versions for high ambient temperature.

Specification text

housing made of corrosion-resistant die-cast aluminum AlSi12, polyester powder coated by high-quality and UV-stabilized coating process, Colour: white RAL 9002, all exterior parts are stainless steel, tempered safety glass, anti-reflective coating from 1 side, dark screenprint, silicon gasket, closure with 3 stainless steel screws, for installation on poles \varnothing 60 - 100 mm, tiltable base made of powder coated aluminum, 2 drilled holes \varnothing 9 mm, spacing 95 mm, 1 centre hole \varnothing 13.5 mm, tilt range: 90°, 360° adjustable, cable gland: M20, connecting terminal: 3 pole, high effiency asymmetrical aluminum reflector, integral driver (AC/DC), CRI > 80, max 2 SCDM, service life L90/B10 \geq 50.000 h, luminous flux: 2732 lm, wattage: 36 W, delivered lumens 77 lm/W, protection type IP67, protection class I, impact resistance IK08, windage area 0,049 m², dimensions: Ø 175 mm, width 200 mm, weight 3.7 kg

The modular luminaire design makes the replacement of components possible. The product meets the demands of the applicable EU guidelines and product safety regulations and bears the CE and ENEC marks.





IP67 IK08

Specification

36 W Wattage Housing colour white RAL 9002 Delivered lumens 77 lm/WPower supply cable \emptyset 6 – 13 mm Light source LED 2700 K Protection type IP67 Color Rendering Index CRI > 80 Protection class Colour tolerance max 2 SCDM Impact resistance **IKO8** Lifetime ta 25° C L90/B10 > 50.000 h Windage area $0,049m^{2}$ on / off Control gear Dimensions Ø 175 mm, width 200 mm Input voltage AC 110 - 240 V Weight 3,70 kg Input voltage DC 190 - 250 V Max. ambient temperature ta 35° 4 kV L/N | 5 kV L/PE Voltage protection Luminaires per B₁6A / C₁6A 30 / 51