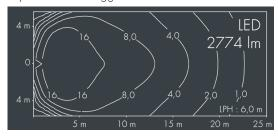
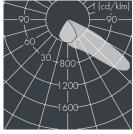



Monoflood 2

8 202 256 099 27 W, 2774 lm, 3000 K warm white, asymmetrical beam 53°







44 / 74

Customized solutions and modifications are possible: Special RAL, DB or NCS colours as polyester powder coat, luminaires in 2700 K and other colour temperatures and versions for high ambient temperature.

Specification text

housing made of corrosion-resistant die-cast aluminum AlSi12, polyester powder coated by high-quality and UV-stabilized coating process, Colour: silver grey, all exterior parts are stainless steel, tempered safety glass, anti-reflective coating from 1 side, dark screenprint, silicon gasket, closure with 4 stainless steel screws, for installation on poles \varnothing 60 - 100 mm, tiltable base made of powder coated aluminum, 2 drilled holes Ø 9 mm, spacing 95 mm, 1 centre hole \varnothing 13.5 mm, tilt range: 90°, 360° adjustable, cable gland: M16, connecting terminal: 3 pole, highly efficient aluminum reflector, integral driver (AC/DC), CRI > 80, max 2 SDCM, service life L90/B10 > 50.000 h, luminous flux: 2774 lm, wattage: 27 W, delivered lumens 103 lm/W, protection type IP67, protection class I, impact resistance IK09, windage area 0,026 m², dimensions (L×H×W): $165 \times 137 \times 165$ mm, weight 3 kg

The modular luminaire design makes the replacement of components possible. The product meets the demands of the applicable EU guidelines and product safety regulations and bears the CE and ENEC marks.





IP 67 IK 09

Specification

Luminaires per B16A / C16A

27 W Wattage Housing colour silver grey Delivered lumens 103 lm/W Power supply cable \emptyset 6 - 13 mm Light source LED 3000 K Protection type IP67 Color Rendering Index CRI > 80 Protection class max 2 SDCM Impact resistance Colour tolerance IK09 L90/B10 > 50.000 h Lifetime ta 25° C Windage area 0,026m² Control gear on / off Dimensions 165 × 137 × 165 mm Weight 3,00 kg Input voltage AC 220 - 240 V 195 – 255 V Max. ambient temperature ta 35° Input voltage DC Voltage protection 4 kV L/N | 2 kV L/PE